



## DNIPROPETROVSK REGION

## **DNIPROPETROVSK REGION**





Dnipropetrovsk region is located in the heart of Ukraine, at the intersection of key road, rail and water logistics routes. The region has a harmonious combination of powerful metallurgy and scientific research, advanced technologies in the agricultural sector and organic production, metal ore mining and powerful titanium and ferroalloy production, as well as a developed IT sector.

The region accounts for about 11,6% of the country's GDP, and its budget is the largest among the regions.

Since the beginning of the full-scale military aggression against Ukraine, Dnipropetrovsk region has become a security hub for internally displaced persons and wounded soldiers, and an industrial hub for relocated enterprises, higher education institutions, IT companies, and research institutions.








### TRANSPORT AND LOGISTICS




In the realities of a full-scale war, air and water transportation have been temporarily suspended, so railway and road transport remain the logistics links of the region today. The railway connects the industrial centers of the region and helps businesses conduct export and import operations with neighboring states. Passenger transportation, as well as the transportation of humanitarian and military aid along with international evacuation routes for those who wish to go abroad, operate daily.

The existing European highways crossing the Dnipropetrovsk region allow the enterprises of the region to continue their foreign economic activities. Active reconstruction of the infrastructure that was damaged as a result of hostilities continues, together with the construction of new roads.









### **EDUCATION**

Dnipro region is one of the leading academic centers of Ukraine.

In 2023, 4 institutions were included in the ranking of the top 30 universities according to Scopus:

- · Dnipro State Medical University
- · Oles Honchar Dnipro National University
- · Ukrainian State University of Chemical Technology
- · National Technical University "Dnipro Polytechnic"

In the region there are:



institutions of higher education universities, academies, institutes

**71,7** students study. In 2023, more than **19,4** specialists were trained.



institutions of pre-higher education

colleges, technical schools

**42,1** students are studying.

In 2023, more than **10,9** specialists received their education.



professional and technical educational institutions schools

More than **19,7** students are studying. In 2023, more than **9,9** workers were trained.

Educational institutions from the temporarily occupied territories that the region has accepted









Pryazovsky State Technical University



Currently, 6 educational institutions of higher education and 4 institutions of pre-higher education, where a total of >300 teachers from Donetsk and Luhansk regions work, will also provide educational services in Dnipropetrovsk region.

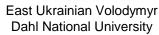


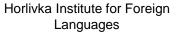


Donetsk University of Economics and Trade named after M. Tugan-Baranovskyi



Donetsk State University of Internal Affairs





Donbass State Pedagogical University

## LABOR MARKET

The region conducts personnel training in many educational areas, including using a dual education system to provide future employees with practical work experience at the enterprise.

Every year, higher education institutions of the region train more than **30,000** specialists of various levels of qualification and training.

The reduction in production due to the war has affected employment. The unemployment rate in Dnipropetrovska oblast is **22%.** 

The average salary in 2023 decreased by about 10% to \$451.

#### Average salary by economic sector



Services

\$632





Industry


\$528



Construction

\$384





## **RATINGS**



## **TOP 10** MID-SIZED EUROPEAN REGIONS OF THE FUTURE 2024 – FDI STRATEGY

4	Northern Ireland	UK
1		
2	Brabant	Netherlands
<b>3</b> Gre	eater Zurich Area	Switzerland
4	Tuscany	Italy
5	Pomerania	Poland
6	West Yorkshire	UK
7	Dnipropetrovsk	Ukraine
8 North	ern Netherlands	Netherlands
9	Malopolska	Poland
10 Aix-Ma	rseille-Provence	France

#### **DIGITAL TRANSFORMATION INDEX**



RANK	REGION	INDICATOR
1	Dnipropetrovsk	0,916
2	Ternopil	0,910
3	Odessa	0,836
4	Poltava	0,814
5	Lviv	0,799
6	Rivne	0,794
7	Vinnytsia	0,769

## TRANSPARENCY OF CITIES IN TERMS OF WAR

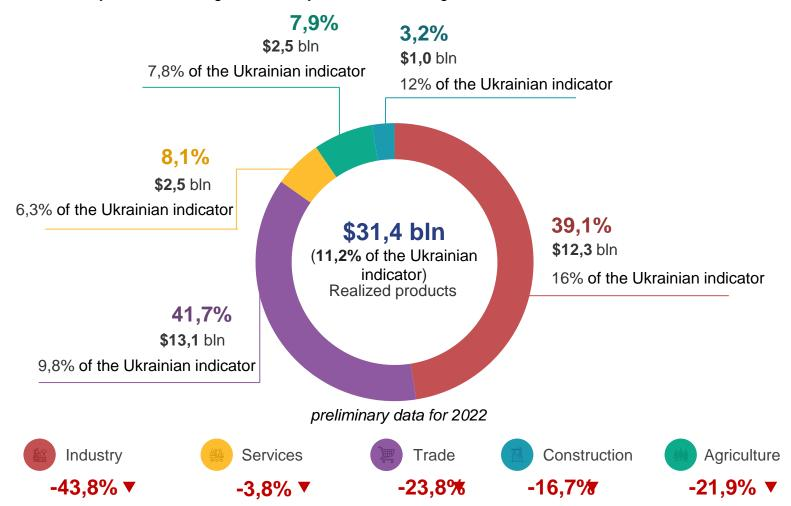
INDICATOR	CITY
Transparent city	Dnipro
Transparent city	Lviv
Transparent city	Mukacheve
Partly transparent	Vinnytsia
Partly transparent	Volodymyr
Partly transparent	Zhytomyr
Partly transparent	Kamianske




## STRUCTURE OF THE REGION'S ECONOMY

The war had a significant impact on the region's economy, reducing it by 20% in some sectors. At the same time, it did not affect the distribution of sectors, and their contribution to the region's economy has not changed.

The region has a strong industrial focus. Each sector contributes a significant share to the Ukrainian economy. But it is the region's industry that forms the largest industrial share of the state.







# THE EU IS THE MAIN INVESTOR IN THE REGION'S ECONOMY

Dnipropetrovska oblast accounts for a significant share of investment activity in the entire country and has shown a trend of annual growth in this area. The war significantly affected investment activity, reducing it to the level necessary to maintain production or economic activity.

The region continues to traditionally rank first among the regions by many indicators, including the volume of foreign direct and capital investment, exports of goods, and the volume of products sold.

The volume of capital investments of \$1,1 billion is 9,9% of the total Ukrainian figure, and foreign direct investments of \$6,2 billion are 18,2% of the Ukrainian figure.

EU countries are the main investors in the region's economy

There are 567 companies with foreign investments from EU countries in the region, which invested \$5802,7 million in the region's economy, which is 93,5% of the total amount of foreign direct investment in the region.



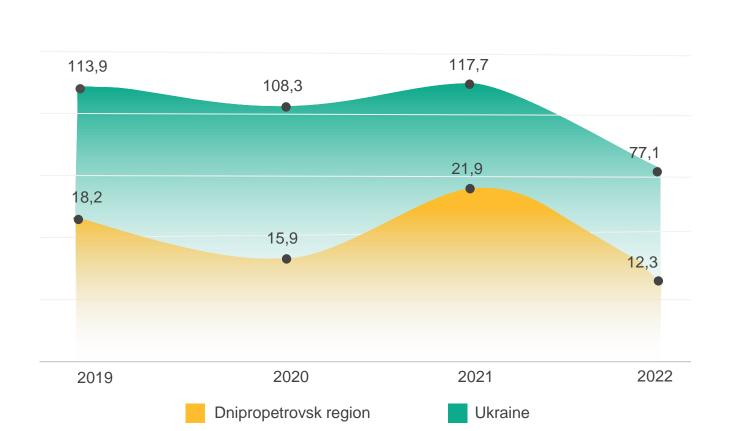





## **INDUSTRY**

Dnipropetrovsk region is the largest industrial center of the country with a high level of development not only in the mining, metallurgical, and chemical industries, but also in the light and food industries, which have shown growth despite general tendency. During 2022-2023, large industrial enterprises relocated from the east of the country to the region, that strengthens its role as the industrial center of the country.

#### Dynamics of industrial sector development, bln \$







## **INDUSTRY**



The industrial sector is key to the development and formation of the region's economy. Exporters include leading companies in metallurgy, mining, titanium and polymers, chemicals and products, etc.

#### The largest exporting enterprises:













































#### **TOP-5 EXPORT GOODS**

Bars, profiles, tubes and semi-finished steel products \$2.2 bln

Iron ores and concentrates \$1.9 bln

Mineral fertilizers, resins and chemicals radioactive elements \$326.9 mln

Products made of plastics and polymers \$49.1 mln

Ores and concentrates titanium \$48.7 mln

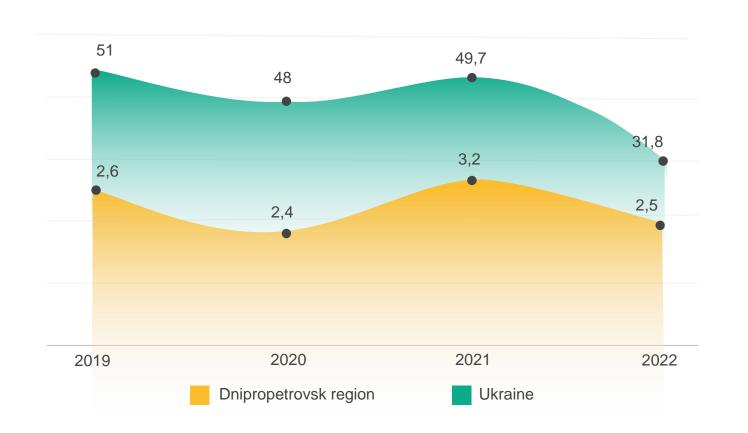
**TOTAL \$5.4 bln** 



## AGRICULTURAL SECTOR

Dnipropetrovsk region has one of the largest shares of agricultural land - more than **2 mln ha**. Most of the enterprises of the sector are mixed farms, which effectively combine crop production (mainly grain and oil crops) and livestock production (meat production). The agricultural sector is actively implementing the technologies of precision farming, growing organic products, intensive horticulture and berry growing.

#### Dynamics of the agricultural sector development, bln \$







#### AGRICULTURAL SECTOR



The total volume of agricultural products sold is **\$2,5 billion**.

The region's agricultural sector has a high export capacity. The most popular products are fats, oils and grain crops.

Since the beginning of the full-scale war, grain exports have been virtually blocked due to the fighting in the Black Sea. The "grain deal" brokered by the UN and Turkey allowed merchant and cargo ships to leave Ukrainian ports and deliver agricultural products to different parts of the world. Within a month of the agreement coming into effect, almost **25 million tons of grain** were exported from Ukraine.

#### The largest exporting enterprises:

































#### **TOP-5 EXPORT GOODS**

Fats and oils \$468.8 mln

Wheat **\$78.2 mln** 

Meal and other solids waste and residues \$62.9 mln

Corn **\$52.5 mln** 

Meat and edible offal poultry \$26.2 mln

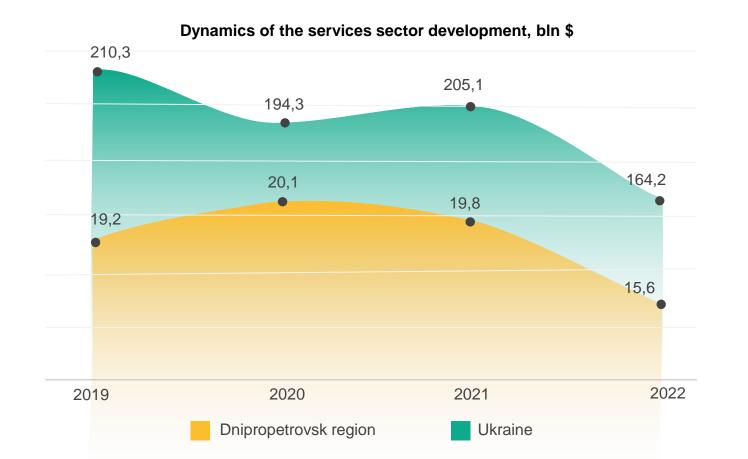
TOTAL \$792.4 mln




## SERVICES SECTOR

DIA DNIPROPETROVSK INVESTMENT AGENCY

Every year shows a tendency towards gradual growth. Among the enterprises there are world-famous companies, as well as some of the best institutions of higher education in the region and the country. The share of trade in the services sector is 86.8%. Today, more than 9,500 enterprises operate in the region, among which there are large all-Ukrainian retail chains with local registration or origin from the region (ATB, EVA, Varus, etc.) and small retail entities. The sector is also represented by transport services, warehousing, real estate operations, scientific and IT spheres.





### SERVICES SECTOR



The export of services is mainly represented by transport and IT services.

The sector continues to develop in conditions of increased pressure on the economy. Some large companies, like Nova Post, continue to grow and expand their business, creating new workplaces. In 2022, a new terminal of Nova Post was opened in the region, covering an area of over 18,000 square meters and provides cargo handling services using the latest technologies in logistics and transport.

#### The largest exporting enterprises:



























#### **TOP-5 EXPORT SERVICES**

Services related to creating software \$51.3 mln

Data processing services \$20.9 mln

Scientific and technical services \$12.2 mln

Services of automobile transportation \$11.5 mln

Engineering services \$10.3 mln

TOTAL \$156.2 mln

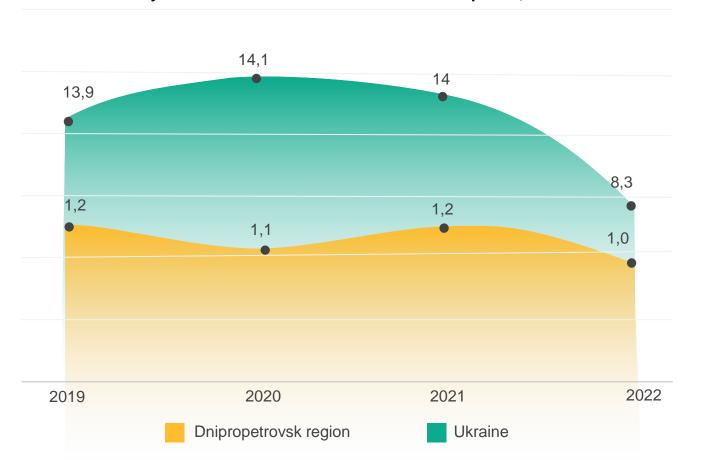


## **CONSTRUCTION SECTOR**


In the last few years, the construction of residential complexes with all social infrastructure has been particularly popular.

The hostilities forced the evacuation of the population and businesses to safe communities in Dnipropetrovsk region. In the near future, the rebuilding of the state will require new construction and restoration of destroyed objects.

#### Dynamics of the construction sector development, bln \$







## **CONSTRUCTION SECTOR**



The leading enterprises of the mentioned sector mainly specialize in construction, production of glass, ceramics, paints and metal-plastic windows, and most of all, tiles and slabs for paving and floor covering are exported.

At the end of **2021**, Alef Corporation put into operation the most powerful plant in Ukraine for the production of thermoplastic granules and compounds widely used in construction. The company operates in Dnipro and uses innovative equipment that has no analogues in Ukraine, the quality of raw materials and finished products is controlled in the company's own laboratory.

#### The largest exporting enterprises:

























#### **TOP-5 EXPORT GOODS**

Tiles and slabs for paving and floor covering \$18.2 mln

Stone products \$3.1 mln

Products of carpentry and carpentry construction parts \$1.6 mln

Prefab building structures \$1.3 mln

Cement products, concrete or artificial stone \$0.9 mln

**TOTAL** \$35.4 mln





### IMPACT OF WAR



Since the start of the full-scale war in Ukraine, Russian troops have fired several thousand shells from multiple launch rocket systems, aircraft, submarines, warships and other weapons at the Dnipropetrovs'k region.

The enemy is ruthlessly and chaotically destroying almost every district of the region. Kryvyi Rih, Nikopol and Sinelnyk districts have suffered the greatest losses. Several hundred residential buildings, dozens of facilities, including critical infrastructure, have been destroyed, and hundreds of civilians have been wounded and killed.

Currently, the region borders on 4 main areas of active hostilities - Kharkiv, Zaporizhzhia, Donetsk and Kherson regions.

#### As of today, 5508 objects have been fully inspected and entered into the new system of damage accounting:

Туре	Number	Туре	Number
Residential buildings	5069	Transport infrastructure	34
Educational institutions	252	Others	57
Healthcare facilities	96		









### INTERNALLY DISPLACED PERSONS



More than **466,000** internally displaced persons are registered in the Dnipropetrovsk region. The largest number of immigrants are in Dnipro and Kryvyi Rih.

More than **100,000** residents left the communities of Kryvyi Rih, Nikopol, and Synelnykove districts alone due to numerous shelling and rocket attacks.

Dnipropetrovsk region is grateful to proactive world-renowned organizations that provide assistance. Also, thanks to the initiatives and decisions of the authorities, displaced people have the opportunity to receive humanitarian and psychological aid, financial support, a place of residence and work.

Among the local organizations, it is worth noting the Volunteer Women's Battalion, the Center for Assistance to Military and Civilians "Vilna Dolya", the Center for Assistance to the Wounded and Military of the National Defense Headquarters, the Dnipropetrovsk Coordination Center for Assistance to Displaced Persons "Help Dnipro", the General Coordination Center, the Group of Volunteers "Army of Dnipro Volunteers", "New Nation" Society, Volunteers of the non-governmental organization "Sich-KR".
























## INTERNATIONAL SUPPORT

The international community responded immediately to the aggression of the occupying country. Partner regions, municipalities, organizations and the public from the EU and around the world have been sending humanitarian, military, financial and other assistance to the Dnipropetrovs'k region since the first day of the war. Among the European regions, the Lower Silesian Voivodeship, Saxony and North Rhine-Westphalia deserve the most gratitude.

In addition, concerned citizens from many cities around the world have joined in to support the residents of the region and IDPs: residents of the German cities of Bad Pyrmont and Berlin, private entrepreneurs from Frankfurt am Main, volunteers from the Italian Republic, private entrepreneurs from Switzerland, and many others.

The Czech Republic is ready to join in the elimination of the war's consequences and the reconstruction of the region. The choice of Dnipropetrovs'k region is quite logical, as it is primarily the eastern part of Ukraine that needs help.

Among others, the following government agencies, municipalities, and regional authorities have provided the most assistance to the region:

Ministry of Foreign Affairs of Denmark	Adaži, Republic of Latvia.
Embassy of Azerbaijan in Ukraine	Cologne, Germany
Embassy of the Republic of Latvia in Ukraine	Deventer, the Netherlands
Lower Silesian Voivodeship, Republic of Poland	The Government of Germany, through the
Brandenburg and the Free State of Saxony (Germany)	KFW Development Bank
the city of Shakiai, Republic of Lithuania	"U-LEAD with Europe" program, EU
North Rhine-Westphalia	





### REBUILDING PROJECTS

The 50 communities in the region propose **635 projects** aimed at developing and restoring territories, as well as integrating IDPs into the community economy, of which **425 projects** have relevant project documentation worth more than **\$425 million**.


Major repairs, reconstruction or construction are envisaged in 585 projects.

**50 projects** propose the creation of a mechanism for providing services, such as: safe transportation of passengers with disabilities, improving the quality of public utilities and access to healthcare, ensuring safe conditions for organizing the educational process, etc.

Territorial communities are interested in receiving international assistance to implement recovery projects in the following areas and in the following quantities:

- 157 educational institutions:
- 83 water supply and sewerage;
- 85 municipal equipment and landscaping;
- 82 roads:
- 53 medical institutions:
- · 46 residential buildings;
- **36** provision of services (training of specialists, creation of conditions for the formation of a healthy population, modern space for education, work and integration of IDPs, development of a master plan for the development of territories, etc;)
- 21 civil protection and fire safety;
- 31 cultural centers and sports facilities;
- 20 administrative buildings;
- **17** tramways;
- 3 energy facilities.





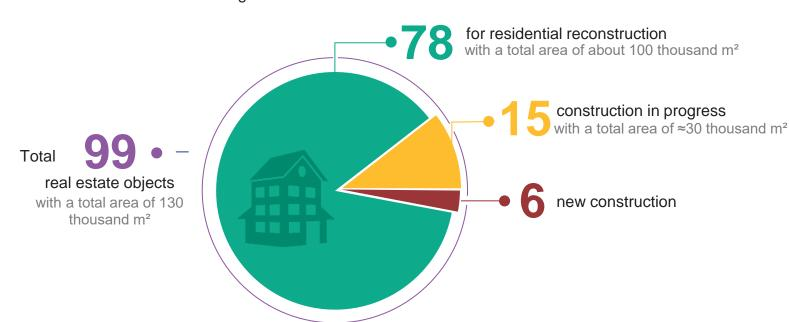
# PROJECTS FOR RESIDENTIAL CONSTRUCTION AND REBUILDING

Communities in the region offer real estate with a total area of  $\approx$  130 thousand m<sup>2</sup> that can be reconstructed or completed to accommodate internally displaced persons.


The communities' proposals include 6 projects for the construction of new multi-storey buildings.

#### Available for residential reconstruction:

- 14 dormitories;
- · 4 residential buildings;
- 17 former medical institutions, health centers, and pharmacies;
- · 34 kindergartens and schools;
- 9 non-residential buildings.








## LAND PLOTS FOR RESIDENTIAL CONSTRUCTION



There are land plots in the region with a total area of **1,880 ha** that can be used both for residential construction and for the construction of modern modular housing for displaced persons, of which:

- 32 plots (1839,1 hectares), for example, for cottage construction;
- 33 plots (36,5 hectares) for the construction of apartment buildings.





## RELOCATED ENTERPRISES

DIA DNIPROPETROVSK INVESTMENT AGENCY

The destruction of industrial enterprises, engineering infrastructure in the temporarily occupied territories and, as a result, the transfer of labor resources and business to the region will contribute to the intensification of economic development. A significant number of relocated enterprises are industrial.

In total, **79 subjects** have already been relocated to the Dnipropetrovsk region in the following industries:

13 Processing industry

Food industry

3 Chemical industry

8 Metallurgy

R Trade

**7** Construction

6 Light industry

3 Services

**3** Engineering

Energetics

Agriculture

5 Other















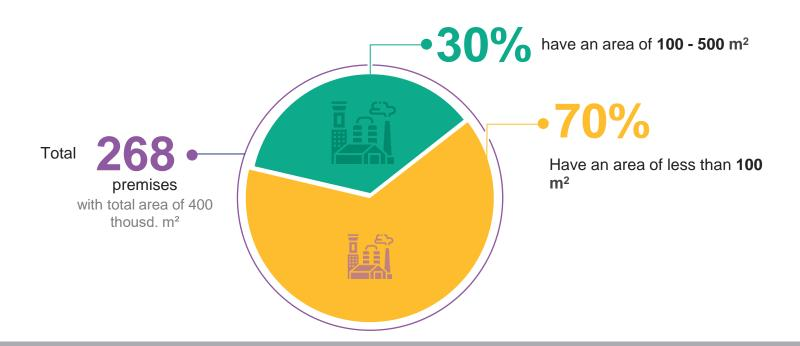





# PROPOSALS REGARDING THE RELOCATION OF ENTERPRISES

For enterprises planning to move to the Dnipropetrovsk region, ≈ 400,000 m² are offered. These are offers of free production space - premises and buildings, both for large productions and for small businesses.

Each proposal is unique, for example, an industrial site in the city of Pavlohrad for the location of production with a building of **1000** m², existing engineering infrastructure and a land plot of **2,7** ha. Or four premises from **30** to **50** m² for business in an existing household building on the red line of the village of Solone.







## PROJECT PORTFOLIO OF THE REGION





http://dia.dp.gov.ua/en/investment-projects

There are 31 projects proposed by communities and businesses in the region to expand their own production and develop their territories in the following areas:

- industry and energy (projects for launching production lines, various types of products, creating production facilities, and green investments);
- agro-industrial sector (projects for the cultivation, processing, storage of fruit and vegetable products, production of dry snail mucus and flour and cereal products, opening of a dairy processing plant and a honey processing plant);
- construction sector (housing construction and building materials);
- services (projects of logistics infrastructure, production of building materials, construction of a solid waste management complex, as well as creation of modern sports and recreational facilities).









# 7 INDUSTRIAL DEVELOPMENT TERRITORIES OF THE REGION

- 3 industrial parks with a total area of 337 ha are special industrial territories with prepared engineering and transport infrastructure, simplified regulatory procedures and a package of investment incentives for production and research enterprises. Industrial parks are located in the industrial centers of the region the cities of Dnipro, Kryvyi Rih, Pavlograd.
- 4 industrial territories with a total area of more than 500 ha with the necessary engineering infrastructure are concentrated in the industrial cities of Zhovti Vody, Vilnohirsk, Novomoskovsk and Nikopol. The industrial location facilitates the implementation of large-scale projects and the conclusion of strategic partnerships.

#### **Industrial parks**



IP «Innovation Forpost»



IP «Pavlohrad»



«Kryvbas»

#### **Industrial development territories**



Zhovti Vody



Novomoskovsk




Vilnohirsk



Nikopol





## PREFERENCES FOR INVESTORS



One of the main foundations of the successful development of the state is an effective system of preferences.

For potential investors engaged in certain economic activities, the state provides a number of benefits in the form of tax and customs incentives, financial support, etc.

#### Preferences operating on the territory of Ukraine:



Decrease of customs fees



Exemption from some payments



Provision of loans on favorable terms




Financial support of industrial parks



Tax reduction



Special customs regime



## **CONTACTS**





## **DIAGRAM** open indicators



Structured and current data on foreign economic affairs activity of the region



## Interactive map of Dnipropetrovsk region



Available land plots on the territory of the Dnipropetrovsk region



#### **Investment guide**



Investment opportunities of territorial communities of the region



#### **DIA** website



Comprehensive information about the region and peculiarities of doing business







